This is not the Last Wave of Covid-19, it Seems to be

Rano Mal Piryani, Suneel Piryani, Bikha Ram Devrajani

ABSTRACT

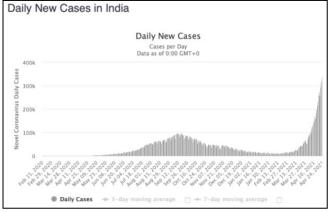
Presently, several countries are facing third wave of COVID-19 pandemic while others second; most of the countries are passing through the different stages of second or third wave with varying degree of intensity. Pakistan faces the third wave of SARS CoV-2 infection. Number of the new reported cases and deaths are rapidly rising. Though the vaccination drive has started but the pace is very slow. The Third wave may further hamper the drive. At this point in time less than 1% of population is immunized against COVID-19. There is long-way to get 60-70% population immunized and reach the level of herd immunity through vaccination/infection. Situation indicates that this is not the last wave and raises the alarm that there may be waves to occur in future.

KEYWORDS: COVID-19, pandemic waves, Pakistan, SARS CoV-2.

This article may be cited as: Piryani RM, Piryani S, Devrajani BR. This is not the Last Wave of Covid-19, it Seems to be. J Liaquat Uni Med Health Sci. 2021;20(04):286-8. doi: 10.22442/jlumhs.2021.00881

COVID-19 is caused by the SARS CoV-2; till date the SARS CoV-2 is affecting 220 countries and territories in the world¹. Presently, several countries are facing third wave of infection while others second; most of the countries are passing through the different stages of second or third wave. In several countries second wave is/was more aggressive like tsunami, in others third wave was is comparably hard-hitting²⁻⁸. (**Figure I, II, and III**)

FIGURE I: DAILY NEW CASES OF SARS COV-2 TILL APRIL 24 REPORTED IN INDIA



Some countries within the region are at different stage of third wave for example Europe. (**Figure IV**) In thickly populated countries like India wave is at different stages in different provinces at one point in time.

The most severe pandemic in the history was 1918 influenza pandemic infected 500 million people globally and killed 20-50 million as per estimate. This pandemic occurred in United State of America (USA) in three waves, the first wave in spring 1981, the second wave in fall 1918 and third wave in winter 1918; the second wave was extremelyfatal⁹.

FIGURE II: DAILY NEW CASES OF SARS COV-2 TILL APRIL 24 REPORTED IN UNITED KINGDOM (UK)

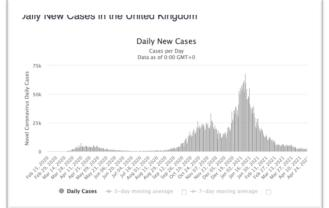
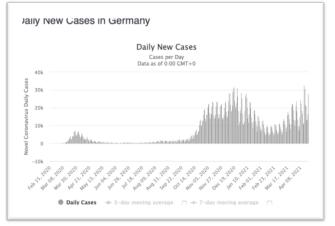


FIGURE III: DAILY NEW CASES OF SARS COV-2 TILL APRIL 24 REPORTED IN GERMANY



Waves are observed in the sea usually preceded by trough reached to peak. The term was first used in

1889-92 influenza epidemic that had different phases over years^{9,10}. Initially, it was not certain whether SARS CoV-2 infection will recur in phases, or there will be sporadic outbreaks or disappeared completely⁹, but the modeling explained multi-wave pandemic dynamics¹¹ and it seems to be true.

The Third wave of SARS CoV-2 infection is in progress in Pakistan. Till April 25, 2021, more than 800 thousand new cases and more than 17 thousand deaths were reported¹. (**Figure V**).

FIGURE IV:

THE STATE OF THE THIRD WAVE IN EUROPE

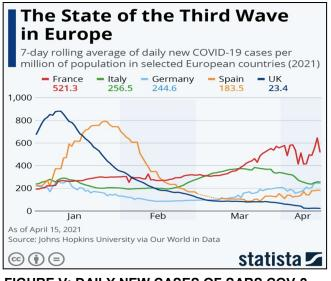
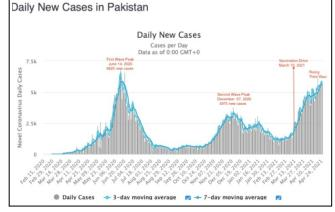


FIGURE V: DAILY NEW CASES OF SARS COV-2 TILL APRIL 24 REPORTED IN PAKISTAN



The current population of Pakistan is around 224.5 million.¹² Keeping the current population in mind and the reported cases of SARS CoV-2, only 0.36% of population got infected. It is likely possible there might be more population got infected as asymptomatic patients and patients with mild disease may not be reporting to the healthcare facilities and there in no proper mandatory contact tracing mechanism in place. This may be supported by the study of seroprevalence COVID-19 of urban population done in Karachi;

estimates are at 8.7% from low prevalence area to 15.1% from high prevalence area¹³. By the March 31, 2021 less than 1% of population was immunized against SARS CoV-2 infection.¹⁴ The Third wave may also hamper the vaccination drive.

There is long-way to get 60-70% population immunized and reach the level of herd immunity through vaccination/infection. Keeping current situation in mind, the country may face more waves of SARS CoV-2 in future; one may not know the intensity of incoming ways. Authority has to remain alert.

REFERENCES

- 1. Worldmeter. COVID-19 Coronavirus Pandemic. Available at: https://www.worldometers.info/ coronavirus/?utm_campaign=homeAdvegas1?% 22% 20%5CI%22countries.
- Iftimie S, López-Azcona AF, Vallverdú I, Hernández-Flix S, de Febrer G, Parra S et al. First and second waves of coronavirus disease-19: A comparative study in hospitalized patients in Reus, Spain. PloS One 2021; 16(3): e0248029. doi: 10.1371/journal.pone.0248029.
- Salyer SJ, Maeda J, Sembuche S, Kebede Y, Tshangela A, Moussif M et al. The first and second waves of the COVID-19 pandemic in Africa: a cross-sectional study. Lancet. 2021; 397 (10281): 1265-75. doi: 10.1016/S0140-6736(21) 00632-2.
- Buchholz K. Covid 19 The State of the Third Wave in Europe. Statista [Internet]. April 30, 2021. Available from: https://www.statista.com/ chart/21112/covid-19-growth-curve-selectedcountries/.
- EI-Said M. Egypt's COVID-19 infection rate in 3rd wave 10% higher than previous waves: Health Minister. Daily News Egypt. 2021 April 24. Available from: https:// dailynewsegypt.com/2021/04/24/egypts- covid-19infection-rate-in-3rd-wave-10-higher-than-previous -waves-health-minister/.
- Popescu SV. Frontline Report: COVID-19's Third Wave Has Arrived. Infection Control Today. [Internet]. 2020. Available from: https:// www.infectioncontroltoday. com/view/frontlinereport-covid-19-s-third-wave-has-arrived.
- 7. TWC India Edit Team. Sci-Simplified: How Different is India's Second Wave of COVID-19 than its first? Available from: https://weather.com/ en-IN/india/ coronavirus/news/2021-04-23-howdifferent-is-india-second-wave-of-covid19-than-itsfirst.
- Diaz RS, Vergara TRC. The COVID-19 second wave: A perspective to be explored. Braz J Infect Dis. 2021; 25(1): 101537. doi:10.1016/ j.bjid.2020.101537
- 9. CDC. 1918 Pandemic Influenza: Three Waves. Available from: https://www.cdc.gov/flu/pandemic-

resources/1918-commemoration/threewaves.htm. Accessed on April 26, 2021.

- Kempińska-Mirosławska B, Woźniak-Kosek A. The influenza epidemic of 1889-90 in selected European cities--a picture based on the reports of two Poznań daily newspapers from the second half of the nineteenth century. Med Sci Monit. 2013; 19: 1131-41. doi:10.12659/MSM.889469.
- 11. Cacciapaglia G, Cot C, Sannino F. Multiwave pandemic dynamics explained: how to tame the next wave of infectious diseases. Sci Rep. 2021; 11(1): 6638. doi: 10.1038 /s41598-021-85875-2
- 12. Worldometer. [Internet]. Current World Population. Available from: https://www.worldometers.info/

world-population/pakistan-population/. Accessed on April 26, 2021.

- Nisar MI, Ansari N, Khalid F, Amin M, Shahbaz H, Hotwani A et al. Serial population-based serosurveys for COVID-19 in two neighbourhoods of Karachi, Pakistan. Int J Infect Dis. 2021; 176-182. Available from: doi: 10.1016/j.ijid.2021.03. 040.
- 14. More than 0.8m Covid-19 vaccine doses administered in Pakistan: Dr Faisal. Dawn News. 2021, March 31. Available from: https:// www.dawn.com/news/1615662. Accessed on April 26, 2021.



AUTHOR AFFILIATION:

Dr. Rano Mal Piryani (Corresponding Author) Professor of Pulmonology and Medical Education Bilawal Medical College Liaquat University of Medical and Health Sciences Jamshoro, Sindh-Pakistan. Email: rano.piryani@gmail.com

Suneel Piryani Public Health Professional Karachi, Sind-Pakistan.

Dr. Bikha Ram Devrajani

Professor of Internal Medicine Liaquat University of Medical and Health Sciences Jamshoro, Sindh, Pakistan.